



20 years of experience









ul. Północna 50A 16-400 Suwałki

(+48 87) 562-69-69

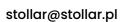








@stollarpolska







# ALUMINIUM Window catalogue

www.stollar.pl

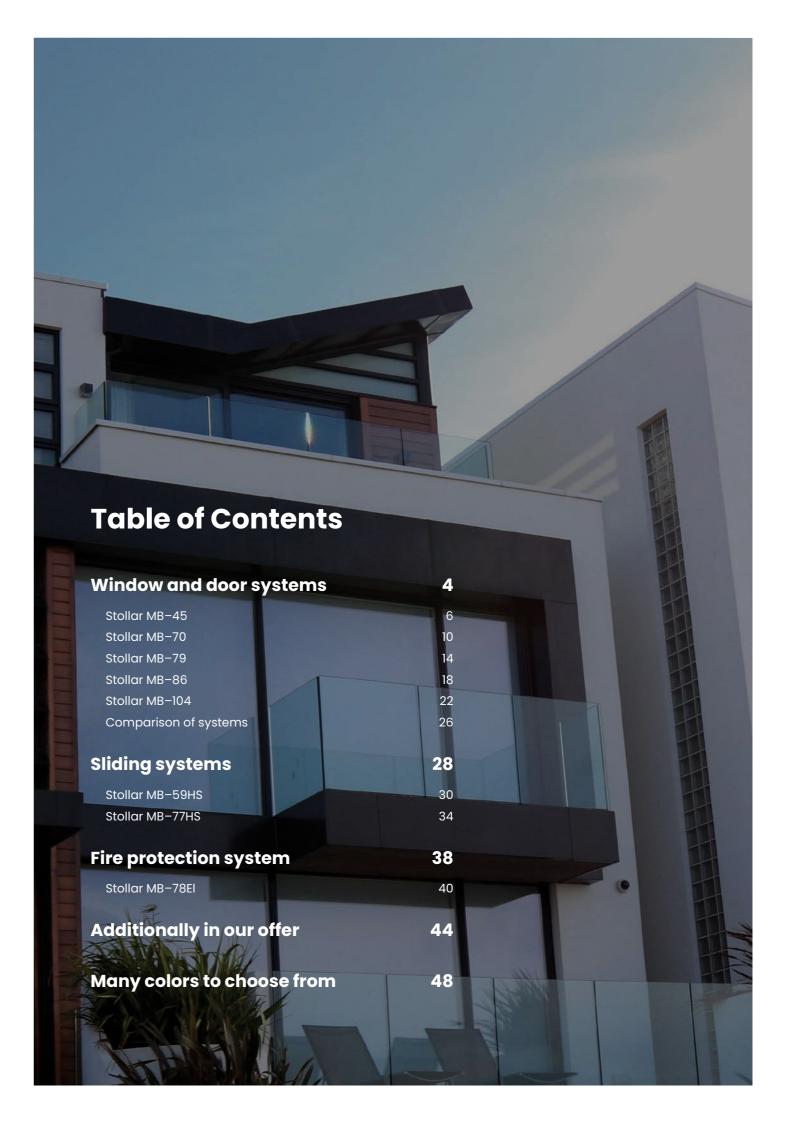


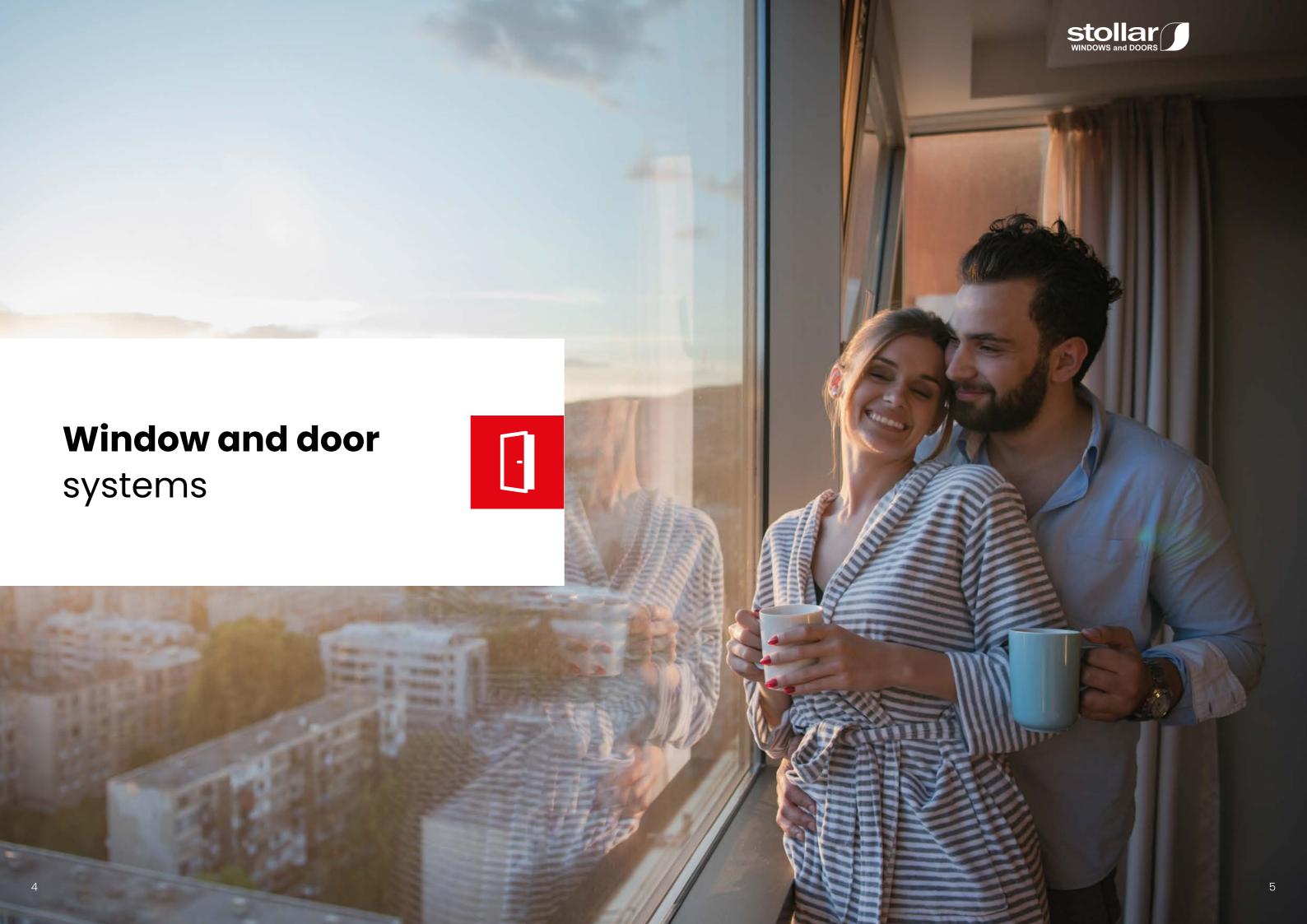
# Home is a very important place in everyone's life.

This is why we do our absolute best to ensure that the quality of our windows will satisfy the most demanding tastes.

We want your home
to be a place of beauty
and charm, where
warmth and elegance
are always at home
thanks to our windows.

















45 mm







The system is primarily used for internal construction elements – various types of partition walls, windows, doors – including sliding, swing type windows and automatic doors, vestibules, display windows, cashier boxes, showcases, etc.



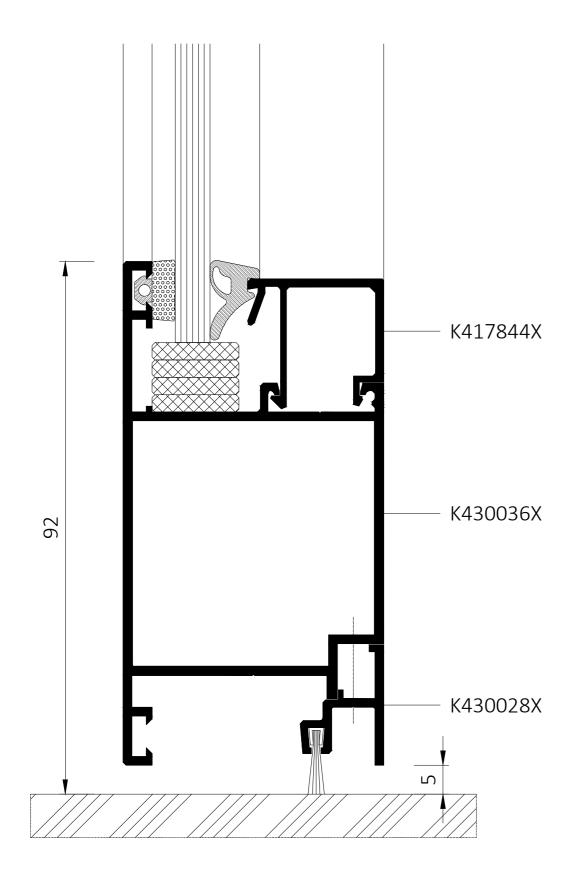
The maximum dimensions of the sash for the entrance door:

- L to 1400 mm
- H to 2400 mm



Possibility to make all–glass walls and doors in MB–45 OFFICE system.





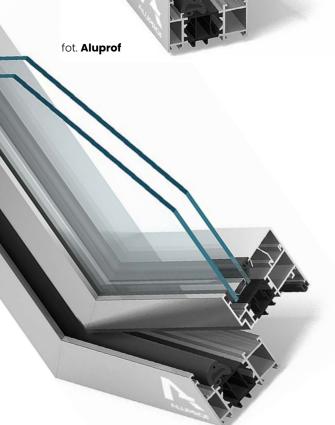


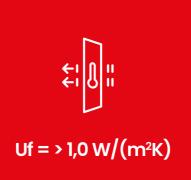
The constructional depth of the door sections is 45 mm.

The depths of the leaf and frame sections adopted in this way gives an effect of one plane. The shape of the profiles allows to obtain slender and durable door structures.













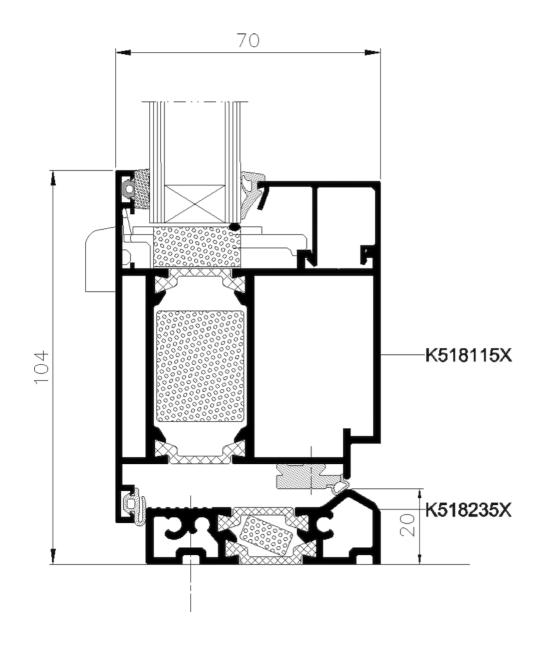


An aluminium system used to make exterior architectural elements requiring very good thermal and acoustic insulation, e.g.: various types of windows, doors, vestibules, shop windows, spatial structures.

- Maximum dimensions of the window sash:
  - L to 1600 mm
  - H to 2500 mm
- Maximum dimensions of the door sash:
  - L to 1300 mm
  - H to 2400 mm
- Glazing thickness:
  - frame: 15-53 mm
  - window sash: 24-62 mm
  - door sash: 15-53 mm









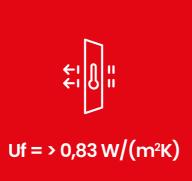
It has a version with increased thermal insulation, obtained thanks to the use of special insulating inserts inside the profiles and in the under–glass space.

There are also different versions of windows: a window with the so-called "The hidden sash" of the MB-70US.

It is also the basis for the MB70 CASEMENT system construction – outward opening windows.

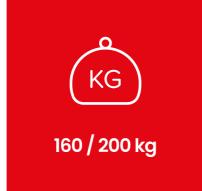




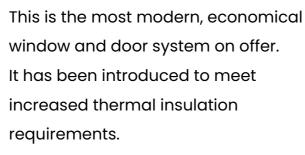




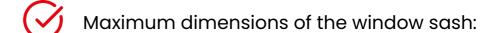
70 mm








It is used to make structures including: fixed, tilt, turn, tilt & turn, tilt & slide windows, as well as single and double-sash external doors.



- L to 1700 mm
- H to 2700 mm
- Maximum dimensions of the door sash:
  - L to 1400 mm
  - H to 2800 mm
- Glazing thickness:
  - frame: 2-54 mm
  - window sash: 11-63 mm

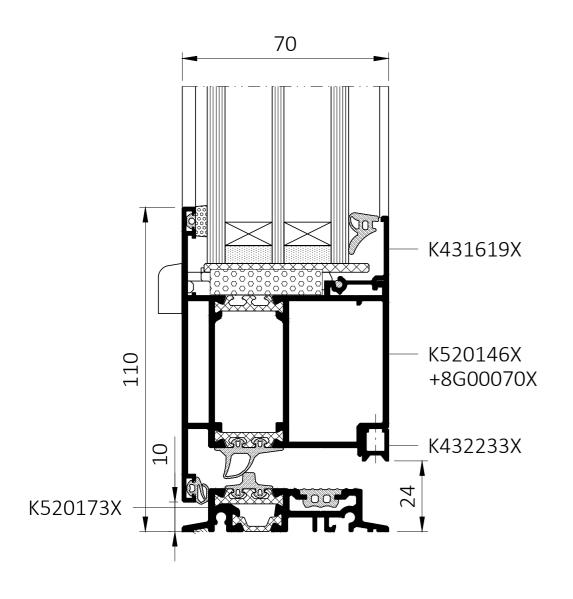
• door sash: 2-54 mm






17

#### Stollar MB-79

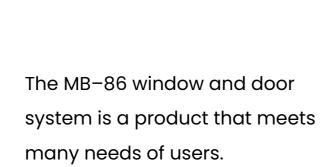


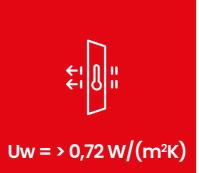


3 thermal construction variants for windows (MB-79N E, MB-79N ST, MB-79N SI) and 3 variants for doors (MB-79N ST, MB-79N SI and MB-79N SI+).











77 mm







Maximum dimensions of the window sash:

- L to 1700 mm
- H to 2800 mm



Maximum dimensions of the door sash:

- L to 1400 mm
- H to 3000 mm



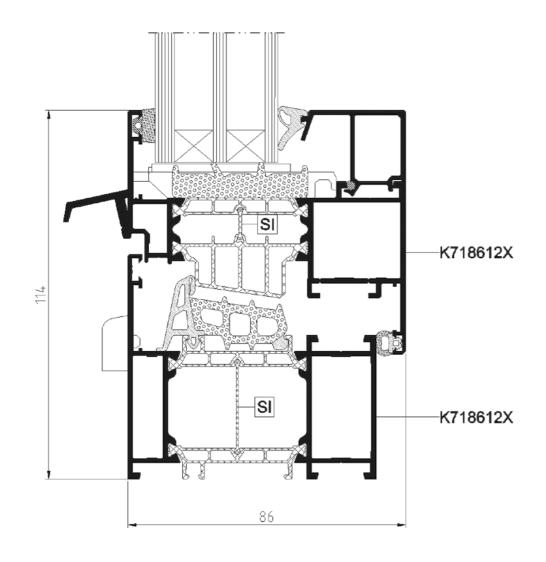
Thickness of the glazing set:


- frame: 9-61 mm
- window sash: 18-70 mm

• door sash: 9-61 mm









Another advantage of the MB-86 system is the high strength of the profiles, which allows constructions of large dimensions and weight to be made.

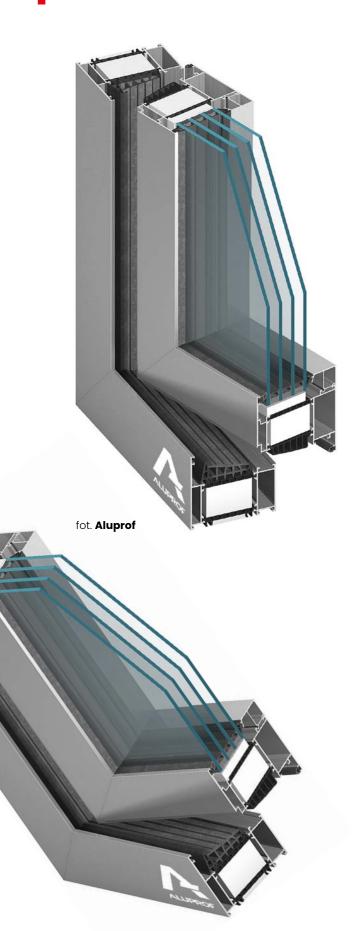
The MB-86US version of windows with a concealed casement is also available.

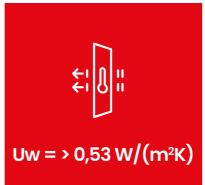
This system is also the basis for the MB70 CASEMENT construction – windows opening outwards.



23

## Stollar MB-104











The MB–104 Passive window and door system with a thermal barrier, with the highest thermal insulation performance, meets all the requirements for elements used in passive construction.

S

Maximum dimensions of the window sash:

- L to 1700 mm
- H to 2900 mm
- $\bigcirc$

Maximum dimensions of the door sash:

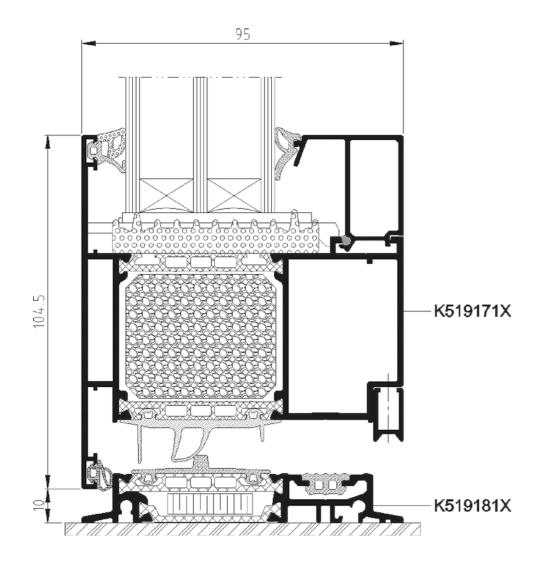
- L to 1400 mm
- H to 3000 mm
- $\bigcirc$

Glazing thickness:

- frame: 27-71 mm
- window sash: 31-80 mm
- door sash: 27-71 mm

22 adol sasii. 27 7111111







The system is used to make exterior architectural elements, such as various types of windows, doors, vestibules, display windows and spatial structures, which are characterised, apart from excellent thermal insulation, by very good sound insulation, water and air tightness and high structural strength.

# Comparison of systems














27


		MB-45	MB-70	MB-79	MB-86	MB-104
<b>←</b>	Heat transfer	Uw = 2,3 W/m <sup>2</sup> K*	Uf = > 1,0 W/m <sup>2</sup> K*	Uf = > 0,83 W/ $m^2$ K*	Uw = > 0,72 W/m <sup>2</sup> K*	Uw = > 0,53 W/m <sup>2</sup> K*
<b>←</b>	Installation depth	45 mm	70 mm	70 mm	77 mm	95 mm
KG	Max. casement weight	120 kg	120 / 130 kg	160 / 200 kg	150 / 200 kg	160 / 200 kg
	Max. size of a window/ door casement	L to 1400 mm H to 2400 mm (door casement)	L to 1600 mm, H to 2500 mm / L to 1300 mm, H to 2400 mm	L to 1700 mm, H to 2700 mm / L to 1400 mm, H to 2800 mm	L to 1700 mm, H to 2800 mm / L to 1400 mm, H to 3000 mm	L to 1700 mm, H to 2900 mm / L to 1400 mm, H to 3000 mm
→     <del> </del>   ←	Glazing thickness	frame: 2–25 mm sash: 2–25 mm	frame: 15–53 mm window sash: 24–62 mm door sash: 15–53 mm	frame: 2–54 mm window sash: 11–63 mm door sash: 2–54 mm	frame: 9–61 mm window sash: 18–70 mm door sash: 9–61 mm	frame: 27–71 mm window sash: 31–80 mm door sash: 27–71 mm

<sup>\*</sup> for the reference window





# Stollar MB-59HS














Lift-and-slide doors are an ideal solution for connecting rooms or conservatories with the outside environment, they are convenient exits to the balcony, terrace or open garden space.



Maximum sash dimensions:

- L to 3300 mm
- H to 2800 mm



Possibility of fixed glazing in frame or sash.

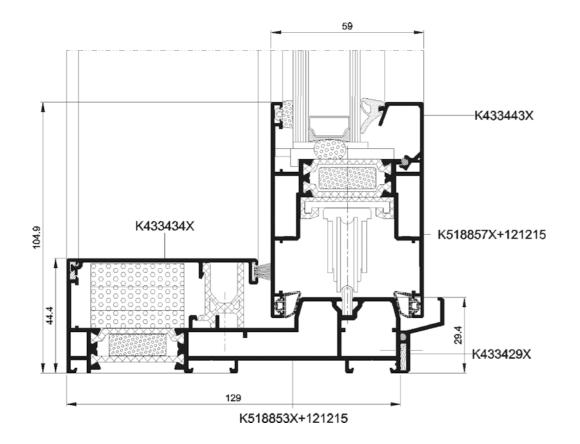


Glazing thickness:

• 10-42 mm



#### Stollar MB-59HS






The MB-59HS system offers great constructional possibilities for lift and slide doors, while at the same time being an optimised solution in terms of the structure and dimensions of casement and frame profiles.

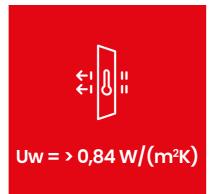
The MB-59HS system sections have two construction variants differing in thermal insulation: ST and HI.

The range of available profiles includes two- and three-rail frames.



# Stollar MB-77HS









174 mm







Lift and slide doors enable
very good contact with the
surroundings, and in the open
position they do not take up
space inside the room, which
additionally increases their
comfort.

Maximum sash dimensions:

- L to 3300 mm
- H to 2800 mm
- $\bigcirc$

Possibility of fixed glazing in frame or in the sash.

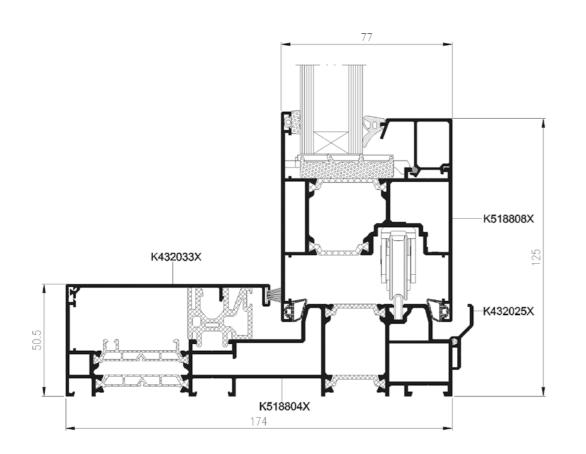


Glazing thickness:

• 9-61 mm









The MB-77HS system is one of the best performing products and meets all the requirements for this product group.

The construction of profiles allows for making exclusive large size doors filled with single or double glazing.


The used materials and technical solutions help to achieve a high degree of thermal and acoustic protection.

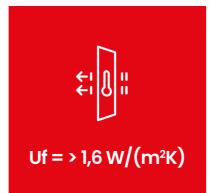
Thanks to its properties, this system is ideal for single–family houses as well as comfortable flats or hotels.





# Stollar MB-78EI













MB-78EI system is used to make internal or external fire partitions with single and double sash doors of fire resistance class EI 15, EI 30, EI 60.

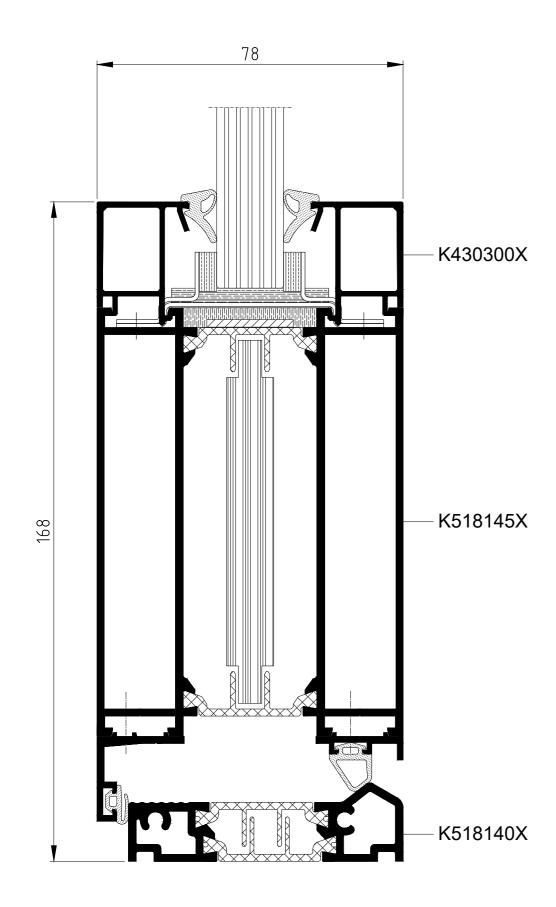
- The range of permissible structural dimensions includes fixed partitions up to 4000 mm high and hinged doors with sash dimensions up to 1400 x 2500 mm.
- Fire resistance classes:
  - EI 15
  - EI 30
  - EI 60



• 8-49 mm



#### Stollar MB-78El

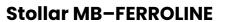




The fillings can be all typical fire resistant glazing as well as opaque sandwich elements composed of sheet metal and suitable panels, providing the required fire protection. Smoke-proof structurescan also be achieved with this system.



#### Stollar MB-SLIMLINE







< 81 mm

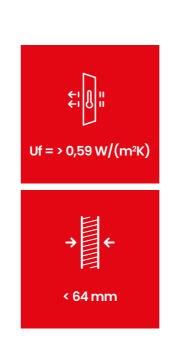


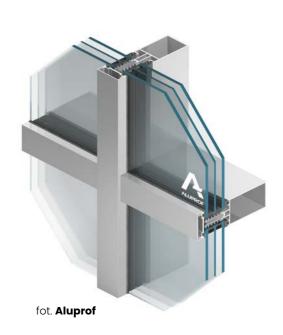


#### Stollar MB-86 FOLD LINE









#### Stollar MB SR50N HI+



#### Standard colour palette







#### Woodgrain colour palette



**NOTE!** The colors may slightly differ from the finished product.



**ADEC C212** 

**Sweet Cherry** 

ADEC K101

Chestnut

51

ADEC C106

**Dark Cherry** 

ADEC C110

**Sweet Cherry** 

# STOLLAR Window Systems



# The home has an important place in the human heart.

Everyone spends most of their free time there, relaxing in the comfort of a properly lighted and pleasant interior.

That is why we make every effort to ensure that our products satisfy the most demanding tastes and care for the convenience of use of all our customers.

Our windows guarantee high comfort and will transform any interior into a house full of splendor, warmth and elegance.













Every person on our team cares about the comfort of both colleagues and customers.